

UL INTERNATIONAL (UK) LTE Kingsland Business Park, Unit 1-3 Horizon, Wade Rd, Basingstoke RG24 8AH, United Kingdom.





designated according to Article 29 of the Regulation (EU) No 305/2011 and member of EOTA (European Organisation for Technical Assessment, www.eota.eu)

European Technical Assessment

ETA 19/0395 of 23/07/2020

Technical Assessment Body issuing the ETA and designated according to Article 29 of the Regulation (EU) No 305/2011: UL International (UK) Ltd

Trade name of the construction product Bostik FP 311 Intumescent Graphite

Product family to which the construction product belongs

Fire Stopping and Sealing Product:

Penetration Seals

Manufacturer Bostik BV

Denariusstraat 11 4903 RC Oosterhout The Netherlands

Manufacturing plant(s) A/003

This European Technical Assessment

22 pages including 1 Annex which forms an integral part of this assessment.

This European Technical Assessment is issued in accordance with regulation (EU) No 305/2011, on the basis of

EAD 350454-00-1104, September 2017.

This version replaces

ETA 19/0395 issued on 12/07/2019

Translations of this European Technical Assessment in other languages shall fully correspond to the original issued document and should be identified as such.

Communication of this European Technical Assessment, including transmission by electronic means, shall be in full. However, partial reproduction may be made, with the written consent of the issuing Technical Assessment Body. Any partial reproduction has to be identified as such.

Table of Contents

ı.	SPECIFI	IC PARTS OF THE EUROPEAN TECHNICAL ASSESSMENT	3
1	Tec	chnical description of the product	3
2		ecification of the intended uses of the product in accordance with the applicable European Assessment Document (Hereinaft D): EAD 350454-00-1104	
3	Per	rformance of the product and references to the methods used for its assessment	5
4		SESSMENT AND VERIFICATION OF CONSTANCY OF PERFORMANCE (HEREINAFTER AVCP) SYSTEM APPLIED, WITH REFERENCE LEGAL BASE	
5	Tec	chnical details necessary for the implementation of the AVCP system, as provided for in the applicable EAD	6
6	Issu	ued on:	7
ANN	EX A – R	esistance to Fire Classification – Bostik FP 311 Intumescent Graphite	8
Fle	exible or	rigid wall constructions with wall thickness of minimum 100 mm	8
	A.1.1	Penetration seals, in drywalls* and concrete/masonry walls	8
	A.1.2	Penetration seals with no backing material, in drywalls and concrete/masonry walls	10
A.	2 Rig	id walls constructions with wall thickness of minimum 150 mm	13
	A.2.1	Penetration seals for pipes, in concrete/masonry walls	13
	A.2.2	Penetration seals for cables, in concrete/masonry walls	14
	A.2.3	Penetration seals for pipes, in concrete/masonry walls	15
A.	3 Rig	rid floor constructions with floor thickness of minimum 150 mm	16
	A.3.1	Penetration seals, surface mounted in concrete floors	16
	A.3.2	Penetration seals, surface mounted in concrete floors	18
	A.3.3	Penetration seals, surfaces mounted in concrete floors	19
	Δ34	Penetration seals, surface mounted in concrete floors	21

I. SPECIFIC PARTS OF THE EUROPEAN TECHNICAL ASSESSMENT

1 Technical description of the product

- Bostik FP 311 Intumescent Graphite is a sealant and pipe closure device used to form penetration seals
 where insulated metallic pipes, combustible pipes, combustible cable conduits and cables penetrate walls
 and floors.
- 2) The Bostik FP 311 Intumescent Graphite is supplied in liquid form contained within 310 & 380 ml cartridges and 600 ml foil packs. The sealant is gunned into the aperture in the separating element and around the service or services, to a specified depth utilising mineral fibre insulation backing material.
- 3) The applicant has submitted a written declaration that the product and/or constituents of the product contains no substances which have been classified as dangerous according to Directive 67/548/EEC and Regulation (EC) No. 1272/2008 and listed in the 'indicative list on dangerous substances' of the EGDS taking into account the installation conditions of the construction product and the release scenarios resulting from there.

In addition to the specific clauses relating to dangerous substances contained in this European Technical Assessment, there may be other requirements applicable to the products falling within its scope (e.g. transposed European legislation and national laws, regulations and administrative provisions). In order to meet the provisions of the Construction Products Regulation, these requirements need also to be complied with, when and where they apply.

4) The use category of Bostik FP 311 Intumescent Graphite in relation to BWR 3 (Hygiene, health and environment) is IA1, S/W3

2 Specification of the intended uses of the product in accordance with the applicable European Assessment Document (Hereinafter EAD): EAD 350454-00-1104

Detailed information and data is given in Annex A.

The intended use of system Bostik FP 311 Intumescent Graphite is to reinstate the fire resistance performance of flexible wall and rigid wall and floor constructions, where they are penetrated by services.

1) The specific elements of construction that the system Bostik FP 311 Intumescent Graphite may be used to provide a penetration seal in, are as follows:

Flexible walls: The wall must have a minimum thickness of 100 mm and comprise steel studs

lined on both faces with minimum 2 layers of 12.5 mm thick boards. The walls must also incorporate a full fill core insulation of Stonewool (35kg/m3 density).

Rigid walls: The wall must have a minimum thickness of 100 mm and comprise concrete,

aerated concrete or masonry, with a minimum density of 650 kg/m3.

Rigid floors: The floor must have a minimum thickness of 150 mm and comprise aerated

concrete or concrete with a minimum density of 650 kg/m3.

The supporting construction must be classified in accordance with EN 13501-2 for the required fire resistance period.

2) The system Bostik FP 311 Intumescent Graphite may be used to provide a penetration seal with specific supporting constructions and substrates (for details see Annex A).

- The provisions made in this European Technical Assessment are based on an assumed working life of the Bostik FP 311 Intumescent Graphite of 30 years, provided that the conditions laid down in the manufacturers data sheet and instructions for the packaging/transport /storage/installation/ use/repair are met. The indications given on the working life cannot be interpreted as a guarantee given by the producer, but are to be regarded only as a means for choosing the right products in relation to the expected economically reasonable working life of the works.
- 4) Type Z₂: intended for use at internal conditions with humidity classes other than Z₁, excluding temperatures below 0°C.

3 Performance of the product and references to the methods used for its assessment

Product-type: Sealant/Pipe closure		Intended use: Penetration Seal	
Basic requirement for construction work	Basic Requirement		Performance
	BWR 2 Safety	in case of fire	
EN 13501-1	Reaction to fire		Class F (not tested)
EN 13501-2	Resistanc	ce to fire	Annex A
	BWR 3 Hygiene, hea	lth and environmen	t
EN 1026	Air perm	neability	No performance determined
EAD 350454-00-1104, Annex C	Water per	meability	No performance determined
Declaration of manufacturer & EN 16516	Content, emission dangerous	-	Use categories: IA1, S/W3 Declaration of manufacturer
	BWR 4 Sat	fety in use	
EOTA TR 001:2003	Mechanical resista	ance and stability	No performance determined
EOTA TR 001:2003	Resistance to im	pact/movement	No performance determined
EOTA TR 001:2003	Adhe	esion	No performance determined
EAD 350454-00-1104, Clause 2.2.9	Dural	bility	Z ₂
	BWR 5 Protection	on against noise	
EN 10140-1,2,4,5/ EN ISO 717-1	Airborne soun	nd insulation*	53 (0;-1) dB
	BWR 6 Energy econor	my and heat retention	on
EN 12664, EN 12667, EN 12939, EN ISO 8990, EN ISO 6946, EN ISO 14683, EN ISO 10211, EN ISO 10456	Thermal properties		No performance determined
EN ISO 12572, EN 12086, EN ISO 10456	Water vapour	permeability	No performance determined

^{*} At 25 mm depth

4 ASSESSMENT AND VERIFICATION OF CONSTANCY OF PERFORMANCE (HEREINAFTER AVCP) SYSTEM APPLIED, WITH REFERENCE TO ITS LEGAL BASE

According to the decision 1999/454/EC – Commission Decision of date 22nd June 1999 on the procedure for attesting the conformity of construction products pursuant to Article 20(2) of Council Directive 89/106/EEC as regards fire stopping, fire sealing and fire protective products, published in the Official Journal of the European Union (OJEU) L178/52 of 14/07/1999, see https://eur-lex.europa.eu/oj/direct-access.html) of the European Commission¹, as amended, the system(s) of assessment and verification of constancy of performance (see Annex V to Regulation (EU) No 305/2011) given in the following table(s) applies (apply).

Product(s)	Intended use(s)	Level(s) or class(es)	System(s)
Fire stopping and Fire Sealing Products	For fire compartmentation and/or fire protection or fire performance	Any	1

5 Technical details necessary for the implementation of the AVCP system, as provided for in the applicable EAD

Tasks of the manufacturer:

Factory production control

The manufacturer shall exercise permanent internal control of production. All the elements, requirements and provisions adopted by the manufacturer shall be documented in a systematic manner in the form of written policies and procedures, including records of results performed. This production control system shall ensure that the product is in conformity with this European Technical Assessment.

The manufacturer may only use initial / raw / constituent materials stated in the technical documentation of this European Technical Assessment.

The factory production control shall be in accordance with the Control Plan of 4th June 2018 relating to the European Technical Assessment ETA 19/0395 issued on 23/07/2020 which is part of the technical documentation of this European Technical Assessment. The "Control Plan" is laid down in the context of the factory production control system operated by the manufacturer and deposited at UL International (UK) Ltd.

The results of factory production control shall be recorded and evaluated in accordance with the provisions of the Control Plan.

¹ Official Journal of the European Communities L178/52 of 14/7/1999

Other tasks of the manufacturer

Additional information

The manufacturer shall provide a technical data sheet and an installation instruction with the following minimum information:

- (a) Technical data sheet:
 - Field of application:
 - Building elements for which the penetration seal is suitable, type and properties of the building elements like minimum thickness, density, and - in case of lightweight constructions – the construction requirements.
 - Limits in size, minimum thickness etc. of the penetration seal
 - Construction of the penetration seal including the necessary components and additional products (e.g. backfilling material) with clear indication whether they are generic or specific.
- (b) Installation instruction:
 - Steps to be followed
 - Procedure in case of retrofitting
 - Stipulations on maintenance, repair and replacement

6 <u>Issued on:</u>

23rd July 2020

Report by:

D. Yates

Senior Project Engineer

Building and Life Safety Technologies

Reviewed by:

C. Johnson Staff Engineer

Building and Life Safety Technologies

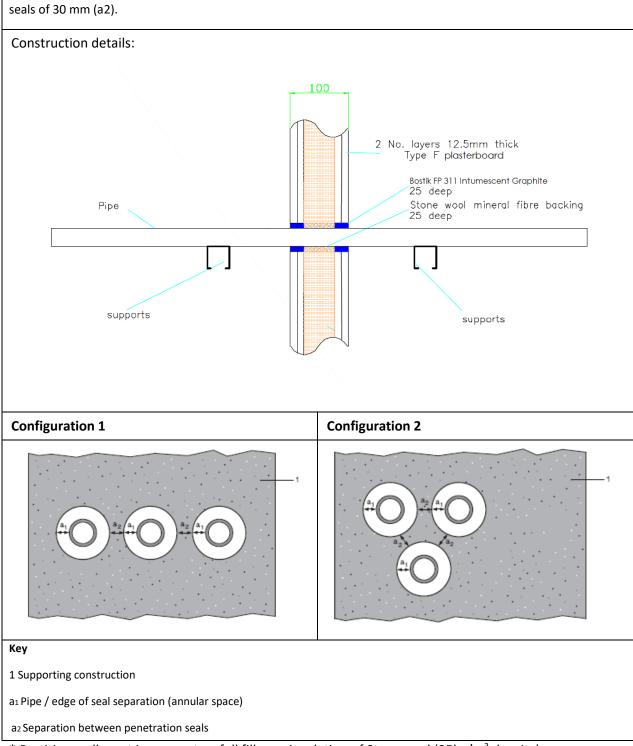
For and on behalf of UL International (UK) Ltd.

ANNEX A – Resistance to Fire Classification – Bostik FP 311 Intumescent Graphite

Flexible or rigid wall constructions with wall thickness of minimum 100 mm

A.1.1 Penetration seals, in drywalls* and concrete/masonry walls

Penetration Seal: Combustible pipes sealed with Bostik FP 311 Intumescent Graphite, 25 mm deep to both sides of the wall backed with Stonewool (35kg/m³ density), 25 mm deep. Minimum separation between penetration seals of 30 mm (a2).



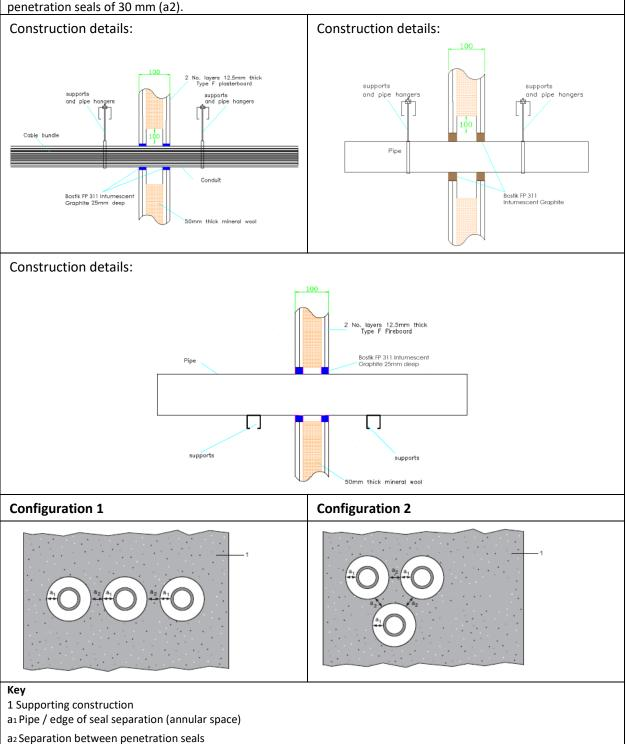
^{*} Partition wall must incorporate a full fill core insulation of Stonewool (35kg/m³ density)

A.1.1.1

Services	Seal &	Permitted configuration	Classification		
PVC-U pipe according to EN 1329-1, EN	Backing width	for seal separation			
1452-2 and EN 1453-1, PVC-C	(a1)				
according to EN 1566-1					
Diameter 40 mm, wall thickness 1.9 –		1 & 2 between PVC-U			
3.7 mm to diameter 110 mm, wall		pipes			
thickness 2.7-6.6 mm			EI 120 U/C, EI 120 C/C		
Diameter 40, wall thickness 1.9 – 3.7		1 & 2 between PVC-U	Li 120 0/C, Li 120 C/C		
mm		pipes & between 40 mm			
	10-30 mm	Ø PE pipes			
Diameter 40 mm, wall thickness 1.9 –	10-30 111111	1 & 2 between PVC-U			
3.7 mm to diameter 110 mm, wall		pipes & between 40-110	EI 60 U/C, EI 60 C/C		
thickness 2.7-6.6 mm		mm Ø PE pipes			
Diameter 40 mm, wall thickness 1.9 –		1 & 2 between PVC-U			
3.7 mm to diameter 110 mm, wall		pipes & between 110	EI 120 U/C, EI 120 C/C		
thickness 2.7-6.6 mm		mm Ø PP pipes			
PE pipe according to EN 1519-1, EN 1220	1-2 and EN 12006	5-1, ABS according to EN 145	55-1 and pipes made		
from SAN+PVC according to EN 1565-1					
Diameter 40 mm, wall thickness 2.4-		1 & 2 between PE pipes			
3.7 mm		& between 40 mm Ø	EI 120 U/C, EI 120 C/C		
		PVC-U pipes			
Diameter 40, wall thickness 2.4-3.7	10-30 mm	1 & 2 between PE pipes			
mm to diameter 110 mm, wall	10-30 111111	& between 40-110 mm	EI 60 U/C, EI 60 C/C		
thickness 4.3-10 mm		Ø PVC-U pipes			
Diameter 110 mm, wall thickness 4.3-		1 between PE pipes	E 120 U/C, E 120 C/C		
10 mm			EI 90 U/C, EI 90 C/C		
PP pipe according to EN 1852-1: 2009	PP pipe according to EN 1852-1: 2009				
Diameter 110 mm, wall thickness 6.6	30 mm	1 & 2 between 40-110	EI 120 U/C, EI 120 C/C		
mm	30 111111	mm Ø PVC-U pipes	Li 120 0/C, El 120 C/C		
Diameter 40 mm, wall thickness 1.8 -	10 mm	1 & 2	EI 90 U/C		
5.5 mm	10 111111	1 & 2	EI 90 0/C		

A.1.2 Penetration seals with no backing material, in drywalls and concrete/masonry walls

Penetration Seal: Combustible cable conduit or combustible pipes sealed with Bostik FP 311 Intumescent Graphite, 25 mm deep to both sides of the wall without backing material. Minimum separation between penetration seals of 30 mm (a2).

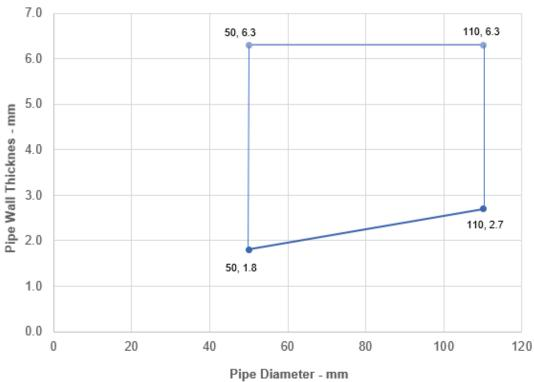


A.1.2.1

Services	Seal width (a1)	Permitted configuration for seal separation	Classification		
PVC-U pipe according to EN 1329-1, EN 1452-2 and EN 1453-1, PVC-C according to EN 1566-1 or PP pipe according to EN 1852-1: 2009					
Maximum diameter 110 mm, wall thickness 1.9-6.6 mm for PVC pipes, fully or partially filled conduits with cables up to 20mm diameter	10-30 mm	1 & 2	EI 90 U/C		
Maximum diameter 110 mm, wall thickness 2.7-6.6 mm for PP pipes, fully or partially filled conduits with cables up to 20mm diameter	10-30 mm	1 & 2	EI 90 U/C		
PE pipe according to EN 1519-1, EN 12201- from SAN+PVC according to EN 1565-1	2 and EN 12006	5-1, ABS according to EN 1455-	1 and pipes made		
Maximum diameter 110 mm, wall thickness 2.4-10 mm, fully or partially filled conduits with cables up to 20mm conduit	10-30 mm	1 & 2	EI 60 U/C		
PVC-U pipe according to EN 1329-1, EN 145	2-2 and EN 145	3-1, PVC-C according to EN 15	66-1		
Maximum 160 mm diameter, wall thickness 3.2-9.5 mm	10-30 mm	1 & 2	EI 30 U/C		
Maximum 160 mm diameter, wall thickness 9.5 mm	10-30 mm	1 & 2	EI 90 U/C		
PP pipe according to EN 1852-1: 2009					
Maximum 110 mm, wall thickness 2.7 mm	10–30 mm	1 & 2	EI 60 C/C		
Maximum 110 mm*	10-30 mm	1 & 2	EI 60 U/C		

^{*}See below graph for interpolation pipe sizes

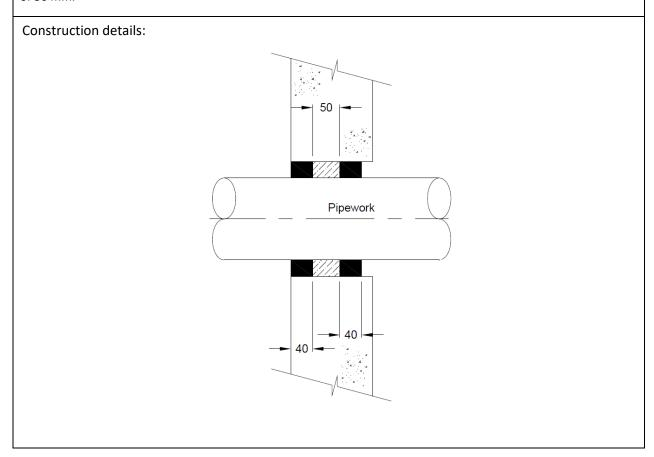




A.2 Rigid walls constructions with wall thickness of minimum 150 mm

A.2.1 Penetration seals for pipes, in concrete/masonry walls

Penetration Seal: Combustible pipes sealed with 40 mm deep Bostik FP 311 Intumescent Graphite, to both sides of the wall backed with Bostik FP 320 Fire Batt 2S, 50 mm thick. Minimum separation between penetration seals of 30 mm.

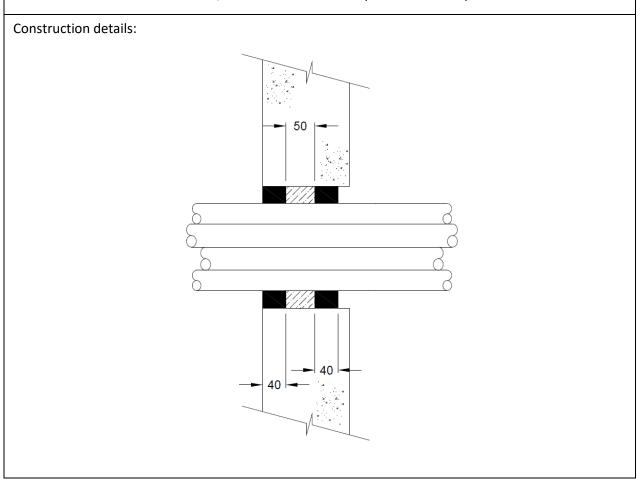


A.2.1.1

Services	Seal & Backing width	Classification
PVC-U pipe according to EN 1329-1, EN 1452-2		
and EN 1453-1, PVC-C according to EN 1566-1		
Diameter 48 mm, wall thickness 3.2 mm	17 mm	
Diameter 68 mm, wall thickness 2 mm	41 mm	EI 240 U/C, EI 240 C/C
Diameter 110 mm, wall thickness 3.5 mm	22 mm	
PE pipe according to EN 1519-1, EN 12201-2 and	EN 12006-1, ABS according t	o EN 1455-1 and pipes made
from SAN+PVC according to EN 1565-1		
Diameter 32 mm, wall thickness 3.2 mm	25 mm	EI 240 U/C, EI 240 C/C
ABS pipe according to EN 1455-1		
Diameter 36 mm, wall thickness 2.3 mm	23 mm	EI 240 U/C, EI 240 C/C
Diameter 110 mm, wall thickness 3.5 mm	26 mm	E1 240 0/C, E1 240 C/C

A.2.2 Penetration seals for cables, in concrete/masonry walls

Penetration Seal: Cables sealed with 40 mm deep Bostik FP 311 Intumescent Graphite, to both sides of the wall backed with Bostik FP 320 Fire Batt 2S, 50 mm thick. Minimum separation between penetration seals of 30 mm.

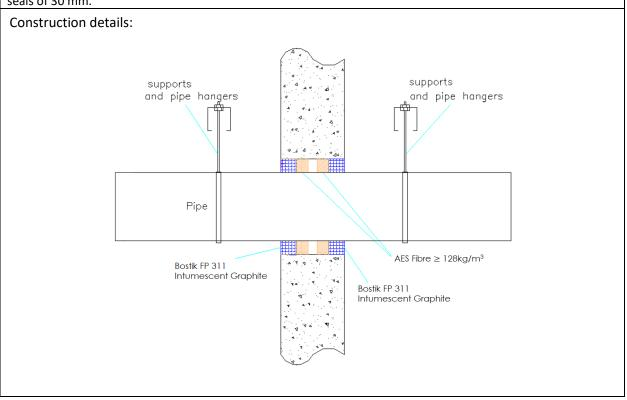


A.2.2.1

Services	Seal size (WxH or diameter)	Classification
150 x 25 mm perforated steel cable tray		
20 mm diameter, single copper core armoured cable	200 x 100 mm	E 240, EI 180
Twin/earth cable		
Ø 100 mm bundle of up to 4 no. 20mm diameter, single copper core armoured cable and 12 no. twin/earth cables	150 mm Ø	E240, EI 60

A.2.3 Penetration seals for pipes, in concrete/masonry walls

Penetration Seal: Combustible pipes sealed with 35 mm deep Bostik FP 311 Intumescent Graphite, to both sides of the wall backed with Mineral Bio backing material, 25 mm thick. Minimum separation between penetration seals of 30 mm.



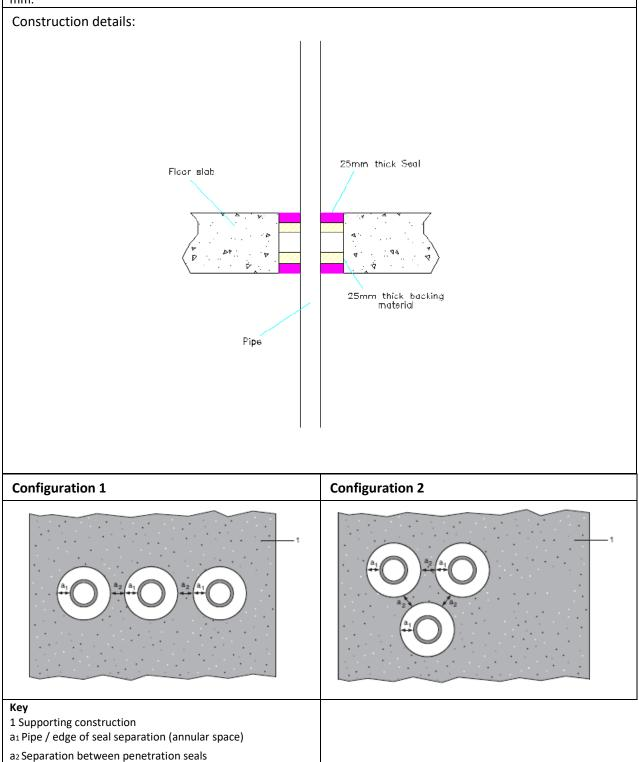
A.2.3.1

Services	Seal & Backing width (a1)	Classification	
PVC-U pipe according to EN 1329-1, EN 1452-2 ar	nd EN 1453-1, PVC-C accordi	ng to EN 1566-1	
Maximum 160 mm diameter, wall thickness 4.0-9.5 mm	10-30 mm	EI 90 U/C	
Maximum 160 mm diameter, wall thickness 9.5 mm	10-30 mm	E 240, EI 180 U/C	
PE pipe according to EN 1519-1, EN 12201-2 and EN 12006-1, ABS according to EN 1455-1 and pipes made from SAN+PVC according to EN 1565-1			
Maximum 160 mm diameter, wall thickness 4.9-9.5mm	10-30 mm	EI 30 U/C	
PP pipe according to EN 1852-1: 2009			
Maximum 160 mm diameter, wall thickness 6.2-9.1 mm	10 mm	EI 30 U/C	

A.3 Rigid floor constructions with floor thickness of minimum 150 mm

A.3.1 Penetration seals, surface mounted in concrete floors

Penetration Seal: Combustible pipes sealed with Bostik FP 311 Intumescent Graphite, to both sides of the floor backed with Stonewool (35kg/m³ density), 25 mm deep. Minimum separation between penetration seals of 30 mm.

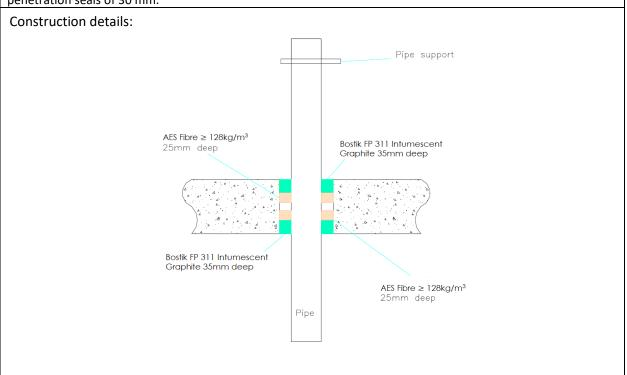


A.3.1.1

Services	Seal &	Permitted configuration	Classification
PVC-U pipe according to EN 1329-1, EN	Backing width	for seal separation	
1452-2 and EN 1453-1, PVC-C			
according to EN 1566-1			
Diameter 40 mm, wall thickness 1.8 –		1 & 2 between PVC-U	EI 240 U/U, EI 240 C/U,
3.7 mm		pipes	EI 240 U/C, EI 240 C/C
Diameter 40 mm, wall thickness 1.8 –	10-30 mm	1 & 2 between PVC-U	
3.7 mm to diameter 110 mm, wall		pipes & between 40-110	EI 90 C/U, EI 90 C/C
thickness 2.7-6.6 mm		mm Ø PE pipes	
PE pipe according to EN 1519-1, EN 1220	01-2 and EN 12006	5-1, ABS according to EN 145	5-1 and pipes made
from SAN+PVC according to EN 1565-1			
			EI 60 U/U, EI 60 C/U,
Diameter 40 mm, wall thickness 2.4-		2 between PE pipes	EI 60 U/C, EI 60 C/C
3.7 mm			EI 240 U/C, EI 240 C/C
Diameter 40, wall thickness 2.4-3.7		1 & 2 between PE pipes	
mm to diameter 110 mm, wall	10-30 mm	& between 40-110 mm	EI 60 U/C, EI 60 C/C
thickness 4.3-10 mm	10-30 111111	Ø PVC-U pipes	
Diameter 110 mm, wall thickness 4.3-			ELOO II/C ELOO C/C
10 mm		2 hotuson DE ninos	EI 90 U/C, EI 90 C/C
Diameter 110 mm, wall thickness 10		2 between PE pipes	EI 60 U/U, EI 60 C/U,
mm			EI 60 U/C, EI 60 C/C

A.3.2 Penetration seals, surface mounted in concrete floors

Penetration Seal: Combustible pipes sealed with Bostik FP 311 Intumescent Graphite, 35 mm deep to both sides of the floor backed with AES Fibre ≥ 128kg/m³ (128kg/m³ density), 25 mm deep. Minimum separation between penetration seals of 30 mm.

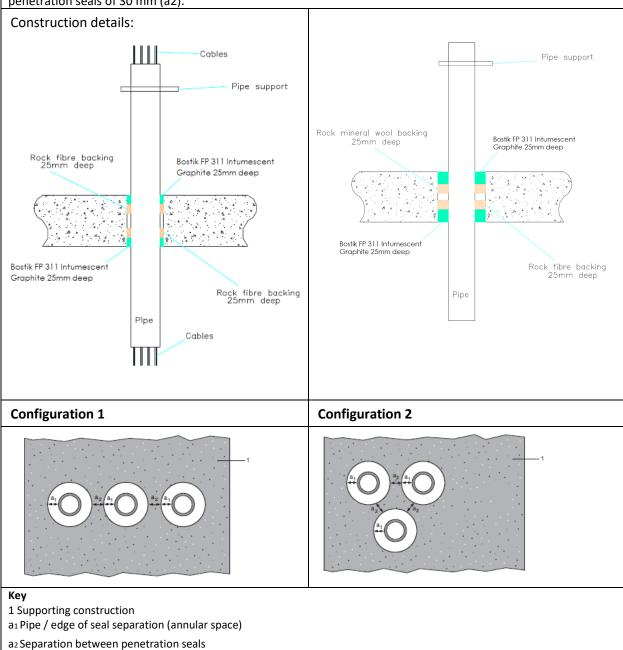


A.3.2.1

Services	Seal & Backing width (a1)	Classification	
PVC-U pipe according to EN 1329-1, EN 1452-2 ar	nd EN 1453-1, PVC-C accordi	ng to EN 1566-1	
Maximum 160 mm diameter, wall thickness 4.0-9.5mm	10-30 mm	EI 60 U/C	
PE pipe according to EN 1519-1, EN 12201-2 and EN 12006-1, ABS according to EN 1455-1 and pipes made from SAN+PVC according to EN 1565-1			
Maximum 160 mm diameter, wall thickness 4.9-14.6 mm	10-30 mm	EI 30 U/C	
Maximum 160 mm diameter, wall thickness 14.6 mm	10-30 mm	EI 60 U/C	

A.3.3 Penetration seals, surfaces mounted in concrete floors

Penetration Seal: Combustible pipes sealed with Bostik FP 311 Intumescent Graphite, 25 mm deep to both sides of the floor backed with Rock mineral wool (33kg/m³ density), 25 mm deep. Minimum separation between penetration seals of 30 mm (a2).

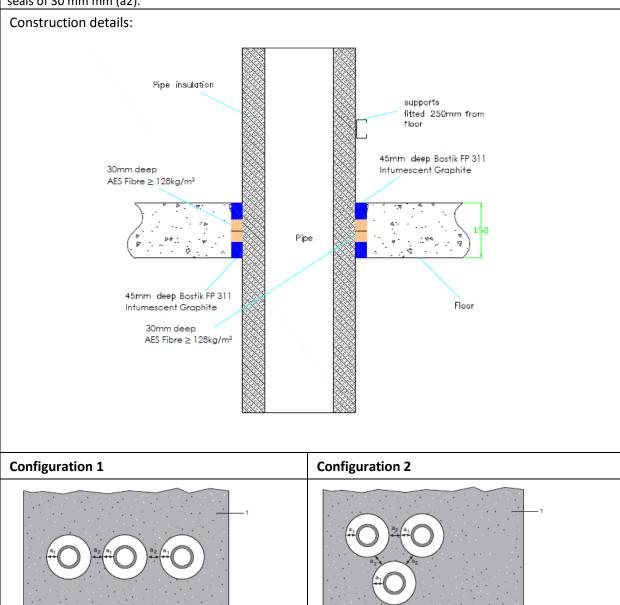


A.3.3.1

Services	Seal width (a1)	Permitted configuration for seal separation	Classification			
PVC-U pipe according to EN 1329-1, EN 145 according to EN 1852-1: 2009	PVC-U pipe according to EN 1329-1, EN 1452-2 and EN 1453-1, PVC-C according to EN 1566-1 or PP pipe according to EN 1852-1: 2009					
Maximum diameter 110 mm, wall thickness 1.8-6.6 mm for PVC pipes, fully or partially filled conduits with cables up to 20 mm diameter	10-30 mm	1 & 2	EI 90 U/C			
Maximum diameter 110 mm, wall thickness 2.7 mm for PP pipes, fully or partially filled conduits with cables up to 20 mm diameter	10-30 mm	1 & 2	EI 90 U/C			
Maximum diameter 110 mm, wall thickness 1.8-6.3 mm for PP pipes, fully or partially filled conduits with cables up to 20 mm diameter	10-30 mm	1 & 2	EI 30 U/C			
PE pipe according to EN 1519-1, EN 12201-1 from SAN+PVC according to EN 1565-1	PE pipe according to EN 1519-1, EN 12201-2 and EN 12006-1, ABS according to EN 1455-1 and pipes made from SAN+PVC according to EN 1565-1					
Maximum diameter 110 mm, wall thickness 2.4-10 mm, fully or partially filled conduits with cables up to 20 mm diameter	10-30 mm	1 & 2	EI 60 U/C			
PP pipe according to EN 1852-1: 2009						
Maximum 40 mm diameter, wall thickness 1.8 mm	10-30 mm	1 & 2	EI 120 C/C			
Maximum 110 mm diameter, wall thickness 1.8-6.3 mm	10-30 mm	1 & 2	EI 30 U/C			

A.3.4 Penetration seals, surface mounted in concrete floors

Penetration Seal: Metallic pipes insulated with Elastomeric insulation minimum class B-s3, d0, Continuous Sustained (CS), sealed with Bostik FP 311 Intumescent Graphite, 45 mm deep to both sides of the floor and backed with AES Fibre \geq 128kg/m³ (128kg/m³ density), 30 mm deep. Minimum separation between penetration seals of 30 mm mm (a2).



Key

- 1 Supporting construction
- a₁ Pipe / edge of seal separation (annular space)
- a₂ Separation between penetration seals

A.3.4.1

Services	Seal & backing material width (a1)	Permitted configuration for seal separation	Insulation CS	Classification
Mild or stainless steel pipe, with Ela	stomeric insulation	n minimum class B-s3	s, d0	
Maximum 324 mm diameter, wall thickness 1.0-14.2 mm	10-30 mm	1 & 2	25-50 mm Elastomeric insulation minimum class B-s3, d0	EI 60 C/U
Maximum 324 mm diameter, wall thickness 6.35-14.2 mm	10-30 mm	1 & 2	50 mm Elastomeric insulation minimum class B-s3, d0	EI 120 C/U