



Report No. 392-2015-00118402A_04

Bostik SA 420 rue d'Estienne d'Orves 92700 Colombes FRANCE Eurofins Product Testing A/S Smedeskovvej 38 8464 Galten Denmark

CustomerSupport@eurofins.com www.eurofins.com/voc-testing

Date 20 April 2020

EMICODE Test Report

1 Sample Information

Sample identification	STIX A800 PREMIUM
Batch no.	-
Production date	-
Product type	Adhesive
Date when sample was received	20/04/2015
Testing (start - end)	07/05/2015 - 04/06/2015

2 Evaluation of the Results

The tested product complies with the requirements of GEV and the results correspond to the EMICODE emission class EC 1 PLUS.

Parameter	Concentration µg/m³	EC 2 µg/m³	EC 1 μg/m³	EC 1 Plus μg/m³			
TVOC 3 days	740	≤ 3000	≤ 1000	≤ 750			
TVOC 28 days	5.2	≤ 300	≤ 100	≤ 60			
TSVOC 28 days	32	≤ 100 ≤ 50		≤ 40			
Total VOC without NIK 28 days	< 5	>40 ≤ 40					
R-value (dimensionless) 28 days	0.13	>1 ≤1					
Formaldehyde 3 days	< 3		≤ 50				
Acetaldehyde 3 days	< 3		≤ 50				
Sum Formaldehyde + Acetaldehyde 3 days (ppm)	<0.005	≤ 0.05					
Total Carcinogens 3 days	<1	≤ 10					
Total Carcinogens 28 days	<1	≤ 1					

This test report does not alone entitle to use the protected trademark label EMICODE. For the use of an EMICODE label a license has to be applied for at the GEV, Düsseldorf, Germany. A license can only be granted for ready-to-use products, if some additional requirements on contents of certain chemicals (e.g. solvent-free) are fulfilled.

Note: The label is supplemented with a final letter R (e.g. EMICODE EC 1 R) for installation products that fulfill the specification in clause 3.1.2 sentence 2 of GEV classification criteria and that therefore may require measures for ensuring occupational safety during application.

The results are only valid for the tested sample(s).

This report may only be copied or reprinted in its entity, parts of it only with a written acceptance by Eurofins.





00118402A_04

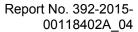
Table of contents

1	Sample Information	1
2	Evaluation of the Results	1
3	Test Method	2
4	Results	3
4.1	Emission Test after 3 Days	3
4.2	Emission Test after 28 Days	5
4.3	Chromatograms	7
5	Appendices	8
5.1	Description of the applied test method	8

Test Method 3

Method		Principle	Parameter	Quantification limit	Uncertainty			
GEV method in its version	of 15.04	.2013.						
Internal method numbers: 9810, 9811, 9812, 2808B, 8400		GC/MS	VVOC, VOC, SVOC	5 µg/m³	22% (RSD)			
		HPLC	Volatile alde- hydes	3 µg/m³	Um = 2 x RSD= 45 %			
Test chamber paramete	r							
Chamber volume, I	119	Temperature, °C	23±1	Relative humidity	, % 50±3			
Air change rate, 1/h	0.5	Loading ratio, m ² /	/m³ 0.4					
Sample preparation								
Application amount, g/m²	300	The sample was homogenised, applied onto a glass plate and structured with a notched trowel "TKB-B1" (hold in a 60° angle of inclination).						
Deviations from the test	method	None						

For detailed method description see: Description of the applied test method



eurofins



Results

Emission Test after 3 Days 4.1

	CAS No.	Retention time	ID- Cat.	Concen- tration	NIK- value	R-value	Emission rate	Toluene equivalent
		min		µg/m³	μg/m³		μg/(m²*h)	μg/m³
TVOC (C6-C16)				1100			1300	740
VOC with NIK								
1-Butanol	71-36-3	2.47	1	11	3100	0.0036	14	< 5
1,2-Propandiol (Propylene glycol) *	57-55-6	3.47	1	470	2500	0.19	590	110
Butylglycol *	111-76-2	6.94	1	40	490	0.082	50	26
Camphene *	79-92-5	7.74	1	< 5	1500	(<5)	< 7	< 5
Diethylene glycol *	111-46-6	7.92	1	16	440	0.036	20	< 5
a-Terpinene *	99-86-5	8.82	1	< 5	1500	(<5)	< 7	< 5
g-Terpinene *	99-85-4	9.43	1	< 5	1500	(<5)	< 7	< 5
Terpinolene *	586-62-9	9.84	1	< 5	1500	(<5)	< 7	5.8
Borneol *	507-70-0	10.85	1	14	1500	0.0095	18	14
Butyldiglycol *	112-34-5	11.03	1	20	670	0.030	25	8.8
n-Tridecane	629-50-5	12.22	1	< 5	6000	(<5)	< 7	< 5
Longicyclene *	1137-12-8	13.18	1	23	1500	0.015	28	34
n-Tetradecane	629-59-4	13.21	1	21	6000	0.0035	26	25
Isolongifolene *	1135-66-6	13.36	1	62	1500	0.041	77	99
Longifolene *	475-20-7	13.54	1	61	1500	0.041	77	90
n-Pentadecane *	629-62-9	14.15	1	15	6000	0.0024	18	15
n-Hexadecane	544-76-3	15.02	1	7.6	6000	0.0013	9.6	9.1
Saturated aliphatic hydrocarbons higher than C9 *	-	11.8- 15.0	2	240	6000	0.040	300	240
R-value = ∑ Conc _i /NIK _i						0.49		
VOC without NIK								
n-Butyl ether *	142-96-1	6.54	2	< 5	-	-	< 7	< 5
Not identified *	-	8.32	4	< 5	-	-	< 7	< 5
Not identified *	-	8.94	4	< 5	-	-	< 7	< 5
Not identified *	-	9.01	4	< 5	-	-	< 7	< 5
Not identified *	-	9.15	4	< 5	-	-	< 7	< 5
Not identified *	-	10.18	4	< 5	-	-	< 7	< 5
Not identified *	-	10.54	4	< 5	-	-	< 7	< 5
2,6,6-Trimethyl-, (1.alpha., 2.alpha.,5.alpha.) bicycle [3.1.1]heptan-3-one *	547-60-4	10.79	2	< 5	-	-	< 7	< 5
Not identified *	-	11.11	4	< 5	-	-	< 7	< 5
Estragole *	140-67-0	11.19	1	< 5	-	-	< 7	< 5





Report No. 392-2015-00118402A_04

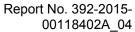
	CAS No.	Retention time	ID- Cat.	Concen- tration	NIK- value	R-value	Emission rate	Toluene equivalent	
		min		μg/m³	μg/m³		μg/(m²*h)	µg/m³	
Not identified *	-	11.57	4	< 5	-	-	< 7	< 5	
Not identified *	-	13.49	4	70	-	-	88	70	
Total VOC without NIK				70			88	70	
Total VVOC (< C6)				< 5			< 7	< 5	
n.d.	-	-	-	< 5	-	-	< 7	< 5	
Total SVOC (> C16)				38			47	38	
Not identified *	-	17.72	4	< 5	-	-	< 7	< 5	
Not identified *	-	17.83	4	6.9	-	-	8.6	6.9	
Not identified *	-	17.98	4	< 5	-	-	< 7	< 5	
Not identified *	-	18.10	4	< 5	-	-	< 7	< 5	
Not identified *	-	18.25	4	< 5	-	-	< 7	< 5	
Saturated aliphatic hydrocarbons higher than C16 *	-	15.0- 15.9	4	31	-	-	39	31	
Total Carcinogens				< 1			< 2	< 1	
Volatile Aldehydes C1-C2 measured with DNPH-Method (see 5.1.4)									
Formaldehyde	50-00-0	-	-	< 3		-	< 4	-	
Acetaldehyde	75-07-0	-	-	< 3	-	-	< 4	-	
Sum Formaldehyde + Acetal- dehyde (ppm)	-	-	-	<0.005	ppm	-	-	-	

n.d. Not detected

Means less than

Not a part of our accreditation. See 5.3.6 Accreditation

The R-value is not calculated for compounds with a concentration $<5 \mu g/m^3$. The method is not optimal for very volatile compounds. For these substances smaller results and a higher uncertainty in the measurement cannot be excluded.



eurofins



Emission Test after 28 Days 4.2

	CAS No.	Retention time	ID- Cat.	Concen- tration	NIK- value	R-value	Emission rate	Toluene equivalent
		min		μg/m³	µg/m³		μg/(m²*h)	μg/m³
TVOC (C6-C16)				25			31	5.2
VOC with NIK								
1-Butanol	71-36-3	2.47	1	5.9	3100	0.0019	7.3	< 5
1,2-Propandiol (Propylene glycol) *	57-55-6	3.42	1	6.3	2500	0.0025	7.9	< 5
2-methyl-4-isothiazolin-3-on *	2682-20-4	10.87	1	13	100	0.13	16	< 5
Butyldiglycol *	112-34-5	11.02	1	< 5	670	(<5)	< 7	< 5
Isolongifolene *	1135-66-6	13.35	1	< 5	1500	(<5)	< 7	< 5
Longifolene *	475-20-7	13.52	1	< 5	1500	(<5)	< 7	5.2
n-Pentadecane *	629-62-9	14.14	1	< 5	6000	(<5)	< 7	< 5
n-Hexadecane	544-76-3	15.01	1	< 5	6000	(<5)	< 7	< 5
R-value = ∑ Conc _i /NIK _i						0.13		
VOC without NIK								
Not identified *	-	12.80	4	< 5	-	-	< 7	< 5
(+)-Aromadendren *	489-39-4	13.48	2	< 5	-	-	< 7	< 5
Not identified *	-	13.97	4	< 5	-	-	< 7	< 5
Not identified *	-	14.22	4	< 5	-	-	< 7	< 5
Not identified *	-	14.30	4	< 5	-	-	< 7	< 5
Not identified *	-	14.51	4	< 5	-	-	< 7	< 5
Phenylmaleic anhydride *	36122-35-7	14.57	2	< 5	-	-	< 7	< 5
Not identified *	-	14.67	4	< 5	-	-	< 7	< 5
Not identified *	-	14.73	4	< 5	-	-	< 7	< 5
Not identified *	-	14.83	4	< 5	1	-	< 7	< 5
Total VOC without NIK				< 5			< 7	< 5
Total VVOC (< C6)				< 5			< 7	< 5
n.d.	-	-	-	< 5	-	-	< 7	< 5
Total SVOC (> C16)				32			40	32
Not identified *	-	15.07	4	< 5	-	-	< 7	< 5
Not identified *	-	15.29	4	< 5	-	-	< 7	< 5
Not identified *	-	15.42	4	< 5	-	-	< 7	< 5
Not identified *	-	15.56	4	< 5	-	-	< 7	< 5
Not identified *	-	15.66	4	< 5	-	-	< 7	< 5
n-Heptadecane *	629-78-7	15.83	2	< 5	-	-	< 7	< 5
Not identified *	-	15.89	4	< 5	-	-	< 7	< 5
Not identified *	-	17.71	4	5.9		-	7.4	5.9





Report No. 392-2015-00118402A_04

	CAS No.	Retention time min	ID- Cat.	Concentration	NIK- value µg/m³	R-value	Emission rate µg/(m²*h)	Toluene equivalent µg/m³
Not identified *	-	17.82	4	15	-	-	18	15
Not identified *	-	17.96	4	5.4	-	-	6.7	5.4
Not identified *	-	18.09	4	6.1	-	-	7.6	6.1
Not identified *	-	18.24	4	< 5	-	1	< 7	3 5
Total Carcinogens				< 1			< 2	< 1

- n.d. Not detected
- < Means less than
- Not a part of our accreditation. See 5.3.6 Accreditation
- (<5) The R-value is not calculated for compounds with a concentration <5 μg/m³.
- The method is not optimal for very volatile compounds. For these substances smaller results and a higher uncertainty in the measurement cannot be excluded.

Categories of identity:

- 1: Identified and specifically calibrated
- 2: Identified by comparison with a mass spectrum obtained from a library and supported by other information. Calibrated as toluene equivalent
- 3: Identified by comparison with a mass spectrum obtained from a library. Calibrated as toluene equivalent
- 4: Not identified. Calibrated as toluene equivalent

Rasmus Stengaard Christensen Analytical Service Manager, MSc in Chemistry

Maria Pelle Chemist

Maria Pello

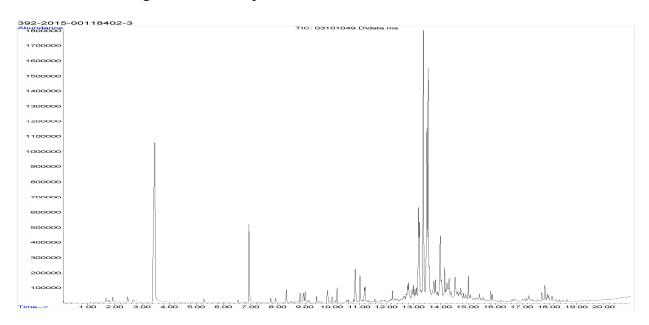
eurofins



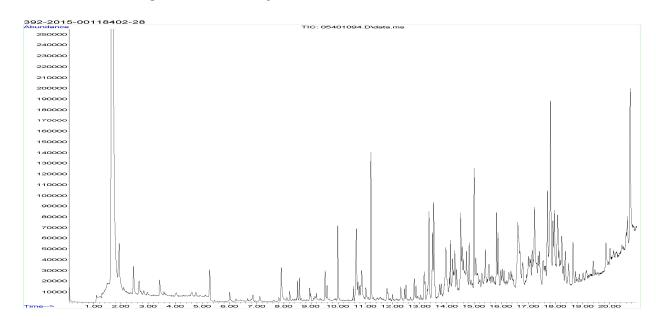


Chromatograms 4.3

4.3.1 **Chromatogram after 3 days**



Chromatogram after 28 days 4.3.2



Please consider the different scales

The results are only valid for the tested sample(s).

This report may only be copied or reprinted in its entity, parts of it only with a written acceptance by Eurofins.





Report No. 392-2015-00118402A 04

5 Appendices

5.1 Description of the applied test method

5.1.1 Test Chamber

The test chamber is made of stainless steel. A multi-step air clean-up is performed before loading the chamber, and a blank check of the empty chamber is performed. The operation parameters are 23 °C, 50 % relative air humidity in the supply air.

5.1.2 Sampling, Desorption, Analyses

Testing for Carcinogens

The presence of carcinogens (EU Categories C1 and C2, as per the latest publication on the homepage of German BGIA Institute) was tested by drawing sample air from the chamber outlet through 2 Tenax TA tubes (main tube and backup tube). Analysis was performed by thermal desorption and gas chromatography / mass spectroscopy (internal methods no.: 9812 / 2808B). The absence of a listed carcinogen was stated if the specific combination of fragment ions was absent at the specific retention time in the chromatogram. If no listed carcinogens were found but the required detection limit was exceeded, the identity was checked by comparing full scan sample mass spectra with full scan standard mass spectra.

This test covered only substances that can be adsorbed on to Tenax TA and that can be thermally desorbed. If other emissions occurred, then these substances cannot be detected (or with limited reliability only).

VOC Emission Testing

The emissions of organic compounds were tested by drawing sample air from the chamber outlet through 2 Tenax TA tubes (main tube and backup tube). Analysis was performed by thermal desorption and gas chromatography / mass spectroscopy (internal methods no.: 9812 / 2808B).

All single substances that are listed with a NIK value in the latest AgBB publication were identified. Quantification was done with the respective response factor and the TIC signal or in case of overlapping peaks by calculating with fragment ions. All other single substances, as well as all non-identified substances, were quantified as toluene equivalent.

The results of the individual substances were calculated in three groups depending on their appearance in a gas chromatogram when analysing with a non-polar column:

- Volatile organic compounds VOC: All substances appearing between these limits.
- Semi-volatile organic compounds SVOC: All substances appearing after n-hexadecane (n-C16).
- Very volatile organic compounds VVOC: All substances appearing before n-hexane (n-C6).

Calculation of the TVOC (Total Volatile Organic Compounds) was performed according to the AgBB/DIBt test method, by addition of the results of all individual substances with concentrations = $5 \mu g/m^3$ in the retention time interval C6-C16. Furthermore the TVOC was calculated as the toluene equivalent, as defined in ISO 16000-6.

Calculation of the TSVOC (Total Semi-Volatile Organic Compounds) was performed by addition of the results of all substances with concentrations = $5 \mu g/m^3$ between C16 and C22 as toluene equivalent, as defined in ISO 16000-6.





Report No. 392-2015-00118402A 04

Calculation of the TVVOC (Total Very Volatile Organic Compounds) was performed by addition of the results of all substances with concentrations = $5 \mu g/m^3$ appearing before C6 as toluene equivalent, as defined in ISO 16000-6.

This test covered only substances that can be adsorbed on Tenax TA and that can be thermally desorbed. If other emissions occurred then these substances cannot be detected (or with limited reliability only).

5.1.3 Calculation of R Values with the German NIK List

The concentrations of all substances = $5 \mu g/m^3$ in the interval between n-C6 and n-C16 were divided by their respective NIK value (if given). The sum of the quotients gives the R value:

$$R = \sum_{i=1}^{n} \left(\frac{c_{i}}{NIK_{i}} + \dots + \frac{c_{n}}{NIK_{n}} \right)$$

In addition, all results were summed up for the substances without published NIK value, but in the interval be-tween n-C6 and n-C16, when concentrations were = $5 \mu g/m^3$.

5.1.4 Testing of Aldehydes

The presence of aldehydes was tested by drawing air samples from the chamber outlet through DNPH-coated silicagel tubes. Analysis was done by solvent desorption, HPLC and UV-/diode array detection (ISO 16000-3, internal methods no.: 9812 / 8400).

The absence of formaldehyde was stated if the specific wavelength UV detector response was lacking at the specific retention time in the chromatogram. Otherwise it was checked whether the detection limit was exceeded. In this case the identity was finally checked by comparing full scan sample UV spectra with full scan standard UV spectra.

5.1.5 Quality assurance

Before loading the chamber a blank check of the empty chamber was performed and compliance with background concentrations in accordance with ISO 16000-9 was determined. Sampling at the chamber outlet and subsequent analysis was performed in duplicate. For monitoring any breakthrough or overloading of the tubes, two Tenax TA tubes were used in series.

In each sequence stability of GC system was checked by a general function test of device and column, and by use of control charts for monitoring mean values and standard deviations for individual VOCs. Reproducibility of the method was monitored for two selected VOCs per sequence.

5.1.6 Accreditation

The testing methods described above are accredited to EN ISO/IEC 17025:2005 by DANAK (no. 522). Not all parameters are covered by this accreditation. At present the accreditation does not cover the parameters marked with a note *, however analysis was performed for these parameters at the same level of quality as for the accredited parameters.

5.1.7 Uncertainty of the test method

The relative standard deviation (RSD) of the test method amounts to 22%. The expanded uncertainty Um is 45% and equals 2 x %RSD. For further information please visit www.eurofins.dk/uncertainty.